

EHRLE attributes

High pressure cleaner characteristics



Triplex-Piston-Pump

Ceramic pump plunger, Stainless Steel pump valves and brass pump-head for long durability.

1400 U/min All EHRLE High-Pressure Cleaners are equipped with slow-running, air-cooled and 4-pole electric Motors.



TSS-System with pump off delay During breaks longer than 90 seconds, the unit switches automatically to stand-by position. After opening the trigger-gun again, the unit is immediately ready for operation. The durability of the High-Pressure Pump is also higher.



Total Switch off after 20min In case the Unit is not used in the stand-by mode for more than 20min it will switch off itself. The Unit can be re-started at the On/Off Switch for normal operation.



High-Pressure Chemical with Dosing-Valve Any cleaning-detergents can be applied during high-pressure stage by opening the Dosing-Valve. The High-Pressure Pump will absorb detergents together with water and pressurize it.



Leckage Recognition
In the event of leaking parts in the
High-Pressure Cleaner, or any Gun or Hose
leaking, the Unit shuts itself down.



Information on recommended daily time of use



Optical Flame-Monitor on all High-Pressure Cleaners of Series ETRONIC II and static Units in order to comply with legal requirements.



Water-Break Tank for Separation No additional check unit Valve necessary – Machines conforms to Water-Board Regulations. 30% increased Cleaning-Power due to no Chemical-Injector. Water-Break Tank help to protects pump from water starvation.



The quick-coupling system by using the EHRLE QC315 quick-coupling system Accessories, Guns, Lances and Nozzles can be changed without the use of Tools. The EHRLE QC315 Guns incorporate an anti-twist Swivel for Hoses.



Patent Wheel-Brake (requirement by Law) with large rubberwheels – no small castors.



(Option) Water-Break Tank

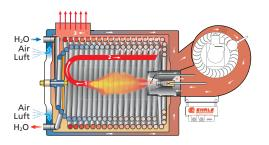


(Optional)
This profes

This professional Hose-Reel with stainless steel shaft is equipped with a folding handle doubling as a reel-brake. Up to 40m of High-Pressure Hose on the hose-reel ensure a wide action radius and easy storage.

EHRLE horizontal-heatcoil

with 3-pass System. Highest Efficiency – with environmentally friendly low Emmissions! No additional insulation required – cold air is used to cool the Boiler. Separate Burner-Motor for professional use, ensures increased reliabilty.





Cold water, mobile/ stationary - series 1x1



Туре		KD223-Standard	
Voltage	1/ 230V / 50Hz	▶ 10m HP-Hose DN06 - 250bar	
Operating pressure	30-120bar/ 3-12MPa	Trigger-Gun with swivel	
Max. pressure	140bar/ 14MPa	 Spray-Lance 900mm c/w Adjustable nozzle Stainless-Steel Jet-Nozzle 25° 	
Discharge capacity	200 - 500l/h	Detergent-Supply c/w Low-Pressure Injector and metering-valve	
Nozzle size	034]	
Max. Inlet temperature	45°C		
Pump speed	2800rpm		
Connected load	2,5kW / 10,0A		
Electrical protection	16A slow-blowing		
Weight net / with package		16,8 kg / 21 kg	
Dimensions of product / with package (LxWxH)		460 x 280 x 260 mm / 500 x 300 x 420 mm	

Self-Supporting, robust, impact-Resistant device-cover made of ABS, Triplex-Piston pump with brass pump head, High-Performance ceramic piston, Stainless-Steel valves, Start-Stop system, Unloader Safety-Valve c/w infinitely variable pressure and quantity regulation, 3-point pedestal, rubber-coated with bayonet quick-change device for wall brackets and trolly, Rotary On-Off switch, 5,0m connection cable

Art. No.	101223



Cold water, mobile - series 1x1



Туре		KD323-Standard
Voltage	1/ 230V / 50Hz	▶ 10m HP-Hose DN06 - 250bar
Operating pressure	30-120bar/ 3-12MPa	Trigger-Gun with swivel
Max. pressure	140bar/ 14MPa	 Spray-Lance 900mm c/w Adjustable nozzle Stainless-Steel Jet-Nozzle 25°
Discharge capacity	250 - 600l/h	Detergent-Supply c/w Low-Pressure Injector and metering-valve
Nozzle size	045	
Max. Inlet temperature	45°C	
Pump speed	2800rpm	
Connected load	2,9kW / 12,5A	
Electrical protection	16A slow-blowing	
Weight net / with package		18,6 kg / 22,6 kg
Dimensions of product / with package (LxWxH)		460 x 280 x 260 mm / 500 x 300 x 420 mm

Self-Supporting, robust, impact-Resistant device-cover made of ABS, Triplex-Piston pump with brass pump head, High-Performance ceramic piston, Stainless-Steel valves, Start-Stop system, Unloader Safety-Valve c/w infinitely variable pressure and quantity regulation, 3-point pedestal, rubber-coated with bayonet quick-change device for wall brackets and trolly, Rotary On-Off switch, 5,0m connection cable

Art. No.	101323



Cold water, mobile - series 2x2 KD523





1400 U/min













Туре		KD523-Standard	KD523-Premium
Voltage Operating pressure Max. pressure Discharge capacity Nozzle size Max. Inlet temperature Pump speed Connected load Electrical protection	1/ 230V/ 50Hz 30 -130bar/ 3-13MPa 150bar/ 15MPa 300 - 600I/h 040 45°C 1400rpm 2,6kW / 9,0A 16A slow-blowing	 10m HP-Hose DN06 - 250bar Trigger-Gun with swivel Spray-Lance 900mm c/w Vario-Nozzle Stainless-Steel Jet-Nozzle 25° 2l Cleaning-Detergent tank Detergent-Supply c/w Low-Pressure Injector and metering-valve 	 Hose-Reel 15m HP-Hose DN08 - 250bar Trigger-Gun with swivel Spray-Lance 900mm c/w Vario-Nozzle Stainless-Steel Jet-Nozzle 25° 2l Cleaning-Detergent tank Detergent-Supply c/w Low-Pressure Injector and metering-valve
Weight net / with packa	ge	34 kg / 38 kg	36 kg / 40 kg
Dimensions device / with	package (LxWxH)	380 x 380 x 900 mm/ 800 x 400 x 580 mm	390 x 380 x 900 mm/ 800 x 400 x 580 mm

Self-Supporting, robust, impact-Resistant device-cover made of ABS, Triplex-Piston pump with brass pump head, High-Performance ceramic piston, Stainless-Steel valves, Start-Stop system, Unloader Safety-Valve c/w infinitely variable pressure and quantity regulation, 2 large wheels and rubber support, Storage possibility for all accessories, Robust On-Off switch, 5,0m connection cable

Art. No.	202523	212523



Cold water, mobile - series 3x3 KD623





1400 U/min















Туре		KD623-Standard	KD623-Premium
Voltage	1/ 230V/ 50Hz	► 10m HP-Hose DN06 - 250bar	► Hose-Reel
Operating pressure	30-160bar/ 3-16MPa	► Trigger-Gun with swivel	► 15m HP-Hose DN06 - 250bar
Max. pressure	180bar/ 18MPa	Spray-Lance 900mm c/w Vario- Nozzle	Trigger-Gun with swivelSpray-Lance 900mm c/w Nozzle-
Discharge capacity	300 - 600 l/h	Nozzie Stainless-Steel Jet-Nozzle 25° 15l Cleaning-Detergent tank Detergent-Supply c/w Low- Pressure Injector and metering-valve	Protection
Nozzle size	034		 Stainless-Steel Jet-Nozzle 25° Spray-Lance 900mm c/w Rotary-Nozzle
Max. Inlet temperature	45°C		
Pump speed	1400rpm		17l Water-Storage tankWater-Supply separation acc. water req.
Connected load	2,9kW / 14,2A		 Chemical supply in high-pressure Jet c/w
Electrical protection	16A slow-blowing		Metering-valve
Weight net / with package		46 kg / 66 kg	50 kg / 70 kg
Dimensions device / with package (LxWxH)		805 x 485 x 950 mm / 790 x 595 x 810 mm	830 x 485 x 950 mm / 790 x 595 x 810 mm

Self-supporting, robust, rotation-moulded device-chassis, impact-resistant device-cover made of ABS, triplex-piston pump with brass pump head, nickel plated, high-performance ceramic piston, stainless-steel valves, leakage-return, start-stop system with switch-off delay, total-switch-off after 20min, unloader safety-valve c/w infinitely variable pressure and quantity regulation, 2 large rubber wheels for rough terrain with rubber stand, storage possibility for all accessories, robust rotary on-off switch, 5,0m connection cable, removable ergonomic drawbar

Art. No.	558001	558002	



Cold water, mobile - series 3x3 KD823





1400 U/min















Туре		KD823-Standard	KD823-Premium
Voltage	1/ 230V/ 50Hz	► 10m HP-Hose DN08 - 315bar	► Hose-Reel
Operating pressure	30-140bar/ 3-14MPa	► Trigger-Gun with swivel	▶ 15m HP-Hose DN08 - 315bar
Max. pressure	165bar/ 16,5MPa	Spray-Lance 900mm c/w Vario- Nozzle	Trigger-Gun with swivelSpray-Lance 900mm c/w Nozzle-
Discharge capacity	300 - 720l/h	Nozzie ► Stainless-Steel Jet-Nozzle 25° ► 15l Cleaning-Detergent tank ► Detergent-Supply c/w Low- Pressure Injector and metering-valve	Protection
Nozzle size	045		 Stainless-Steel Jet-Nozzle 25° Spray-Lance 900mm c/w Rotary-Nozzle 17I Water-Storage tank Water-Supply separation acc. water reg.
Max. Inlet temperature	45°C		
Pump speed	1400rpm		
Connected load	3,2kW / 14,7A		 Chemical supply in high-pressure Jet d'
Electrical protection	16A slow-blowing		wMetering-valve
Weight net / with package	ge	51,8 kg / 71,8 kg	55,8 kg / 75,8 kg
Dimensions device / with	package (LxWxH)	805 x 485 x 950 mm / 790 x 595 x 810 mm	830 x 485 x 950 mm / 790 x 595 x 810 mm

Self-supporting, robust, rotation-moulded device-chassis, impact-resistant device-cover made of ABS, triplex-piston pump with brass pump head, nickel plated, high-performance ceramic piston, stainless-steel valves, leakage-return, start-stop system with switch-off delay, total-switch-off after 20min, unloader safety-valve c/w infinitely variable pressure and quantity regulation, 2 large rubber wheels for rough terrain with rubber stand, storage possibility for all accessories, robust rotary on-off switch, 5,0m connection cable, removable ergonomic drawbar

Art. No.	562001	562002	



Cold water, mobile - series 3x3 KD940





1400 U/min















Туре		KD940-Standard	KD940-Premium
Voltage	3/400-415V/ 50Hz	▶ 10m HP-Hose DN08 - 315bar	► Hose-Reel
Operating pressure	30-190bar/ 3-19MPa	► Trigger-Gun with swivel	► 15m HP-Hose DN08 - 315bar
Max. pressure	210bar/ 21MPa	Spray-Lance 900mm c/w Vario- Nozzle	Trigger-Gun with swivelSpray-Lance 900mm c/w Nozzle-
Discharge capacity	300 - 840l/h	 Stainless-Steel Jet-Nozzle 25° 15l Cleaning-Detergent tank Detergent-Supply c/w Low-Pressure Injector and metering-valve 	Protection
Nozzle size	045		► Stainless-Steel Jet-Nozzle 25°
Max. Inlet temperature	45°C		 Spray-Lance 900mm c/w Rotary-Nozzle 17l Water-Storage tank Water-Supply separation acc. water reg.
Pump speed	1400rpm		
Connected load	5,2kW / 9,1A		Chemical supply in high-pressure Jet dw
Electrical protection	3x16A slow-blowing		Metering-valve
Weight net / with packa	ge	54 kg / 74 kg	58 kg / 78 kg
Dimensions device / with	nackage (LxWxH)	805 x 485 x 950 mm / 790 x 595 x 810 mm	830 x 485 x 950 mm / 790 x 595 x 810 mm

Self-supporting, robust, rotation-moulded device-chassis, impact-resistant device-cover made of ABS, triplex-piston pump with brass pump head, nickel plated, high-performance ceramic piston, stainless-steel valves, leakage-return, start-stop system with switch-off delay, total-switch-off after 20min, unloader safety-valve c/w infinitely variable pressure and quantity regulation, 2 large rubber wheels for rough terrain with rubber stand, storage possibility for all accessories, robust rotary on-off switch, 5,0m connection cable, removable ergonomic drawbar

Art. No.	561001	561002



Cold water, mobile - series 3x3 food version KD940-F - with stainless steel pump, hot water resistant



-14440

1400 U/min



TOTAL STOP











INOX

Туре		KD940-F-Standard	KD940-F-Premium
Voltage	3/400-415V/ 50Hz	▶ 10m HP-Hose DN08 - 315bar blue	► Hose-Reel
Operating pressure	30-130bar / 3-13MPa	► Trigger-Gun with swivel	▶ 15m HP-Hose DN08 - 315bar blue▶ Trigger-Gun with swivel
Max. pressure	150bar / 15MPa	► Double Spray-Lance 900 mm c/w Nozzle-Protection	Double Spray-Lance 900 mm c/w
Discharge capacity	300 - 840l/h	► Stainless-Steel Jet-Nozzle 25°	Nozzle-Protection Stainless-Steel Jet-Nozzle 25°
Nozzle size	060	 High and low pressure jet nozzle 25° 15l Cleaning-Detergent tank Detergent-Supply c/w Low-Pressure 	High and low pressure jet nozzle 25° Soft Foam Kit with 2 I foam detergent tank
Max. Inlet temperature	80°C		
Pump speed	1400rpm	Injector and metering-valve	► 17l Water-Storage tank
Connected load	4,5kW / 8,1A		► Water-Supply separation acc. water reg. Chemical supply in high-pres-
Electrical protection	3x16A slow-blowing		reg. Chemical supply in high-pres- sure Jet c/w Metering-valve
Weight net / with package		54 kg / 74 kg	58 kg / 78 kg
Dimensions device / with package (LxWxH)		805 x 485 x 950 mm / 790 x 595 x 810 mm	830 x 485 x 950 mm / 790 x 595 x 810 mm

Food appliance with abrasion resistant high pressure hose blue, self-supporting, robust, corrossions free, rotation-moulded device-chassis for food industry, stainless steel, impact-resistant device-cover made of ABS, triplex-piston pump with chrome, nickel plated pump head (hot water resistant), high-performance ceramic piston, stainless-steel valves, leakage-return, start-stop system with switch-off delay, total-switch-off after 20min, unloader safety-valve c/w Infinitely variable pressure and quantity regulation, 2 large rubber wheels for rough terrain with rubber stand, storage possibility for all accessories, robust rotary on-off switch, 5,0m connection cable, removable ergonomic drawbar stainless steel

Art. No.	561003	561004



Cold water, mobile - series 4x4 KD1140





1400 U/min

















Туре		KD1140-Standard	KD1140-Premium
Voltage Operating pressure	3/400-415V/ 50Hz 30-250bar/ 3-25MPa	► 10m HP-Hose DN08 - 315bar ► Trigger-Gun with swivel	 Hose-Reel 15m HP-Hose DN08 - 315bar Trigger-Gun with swivel
Max. pressure Discharge capacity	270bar/ 27MPa 300 - 1.000l/h	Nozzle Stainless-Steel Jet-Nozzle 25° Stainless-Steel Jet-Nozzle 25° Stainless-Steel Jet-Nozzle 25° Detergent-Supply c/w Low-Pressure	 Spray-Lance 900mm c/w Nozzle- Protection Stainless-Steel Jet-Nozzle 25° Spray-Lance 900mm c/w Rotary-Nozzle
Nozzle size	045		
Max. Inlet temperature	45°C		
Pump speed	1400rpm	Injector and metering-valve	 17I Water-Storage tank Water-Supply separation acc. water reg.
Connected load	7,4kW / 13,1A		Chemical supply in high-pressure Jet c/w
Electrical protection	3x16A slow-blowing		Metering-valve
Weight net / with package		89 kg / 113kg	97 kg / 121 kg
Dimensions device / with package (LxWxH)		980 x 620 x 1000 mm / 1050 x 760 x 1180 mm	1020 x 620 x 1000 mm / 1050 x 760 x 1180 mm

Self-supporting, robust, rotation-moulded device-chassis, impact-resistant device-cover made of ABS, triplex-piston pump with brass pump head, nickel-plated, high-performance ceramic piston, stainless-steel valves, leakage-return, start-stop system with switch-off delay, total-switch-off after 20min, unloader safety-valve c/w Infinitely variable pressure and quantity regulation, 4 large rubber wheels for rough terrain, with a patented wheel brake 2-way, storage possibility for all accessories, robust rotary on-off switch, 7,5m connection cable, removable ergonomic drawbar

Art. No.	551001	551002
AIL NO.	331001	331002



Cold water, mobile - series 4x4 KD1340





1400 U/min















		ıL
[Щ
		+

Туре		KD1340-Standard	KD1340-Premium
Voltage	3/400-415V/ 50Hz	▶ 10m HP-Hose DN08 - 315bar	► Hose-Reel
Operating pressure	30-170bar/ 3-17MPa	► Trigger-Gun with swivel	► 15m HP-Hose DN06 - 315bar
Max. pressure	190bar/ 19MPa	Spray-Lance 900mm c/w Vario- Nozzle	Trigger-Gun with swivelSpray-Lance 900mm c/w Nozzle-
Discharge capacity	300 - 1.300l/h	Stainless-Steel Jet-Nozzle 25°	Protection
Nozzle size	070	➤ 25l Cleaning-Detergent tank	► Stainless-Steel Jet-Nozzle 25°
Max. Inlet temperature	45°C	► Detergent-Supply c/w Low-Pressure	Spray-Lance 900mm c/w Rotary-Nozzle
Pump speed	1400rpm	Injector and metering-valve	17l Water-Storage tankWater-Supply separation acc. water reg.
Connected load	7,4kW / 13,1A		► Chemical supply in high-pressure Jet c/w
Electrical protection	3x16A slow-blowing		Metering-valve
Weight net / with package		89 kg / 113 kg	97 kg / 121 kg
Dimensions device / with package (LxWxH)		980 x 620 x 1000 mm / 1050 x 760 x 1180 mm	1020 x 620 x 1000 mm / 1050 x 760 x 1180 mm

Self-supporting, robust, rotation-moulded device-chassis, impact-resistant device-cover made of ABS, triplex-piston pump with brass pump head, nickel-plated, high-performance ceramic piston, stainless-steel valves, leakage-return, start-stop system with switch-off delay, total-switch-off after 20min, unloader safety-valve c/w Infinitely variable pressure and quantity regulation, 4 large rubber wheels for rough terrain, with a patented wheel brake 2-way, storage possibility for all accessories, robust rotary on-off switch, 7,5m connection cable, removable ergonomic drawbar

Art. No.	552001	552002
 ALC: NO.	33200	332002



Cold water, mobile - series 4x4 KD1840























Туре		KD1840-Premium	
Voltage	3/400-415V/ 50Hz	► Hose-Reel	
Operating pressure	30-120bar/ 3-12MPa	► 15m HP-Hose DN10 - 315bar	
Max. pressure	140bar/ 14MPa	Trigger-Gun with swivel	
Discharge capacity	300 - 1.800l/h	 Spray-Lance 900mm c/w Nozzle- Protection Stainless-Steel Jet-Nozzle 25° Spray-Lance 900mm c/w Rotary-Nozzle 17I Water-Storage tank 	
Nozzle size	150		
Max. Inlet temperature	45°C		
Pump speed	1400rpm	 Water-Supply separation acc. water reg. Chemical supply in high-pressure Jet c/w Metering-valve 	
Connected load	7,4kW / 13,1A	Greinical supply in high pressure section interesting valve	
Electrical protection	3x16A slow-blowing		
Weight net / with package		105 kg / 129 kg	
Dimensions device / with package (LxWxH)		1020 x 620 x 1000 mm / 1050 x 760 x 1180 mm	

Self-supporting, robust, rotation-moulded device-chassis, impact-resistant device-cover made of ABS, triplex-piston pump with brass pump head, high-performance ceramic piston, stainless-steel valves, leakage-return, start-stop system with switch-off delay, total-switch-off after 20min, unloader safety-valve c/w Infinitely variable pressure and quantity regulation, 4 large rubber wheels for rough terrain, with a patented wheel brake 2-way, storage possibility for all accessories, robust rotary on-off switch, 7,5m connection cable, removable ergonomic drawbar

Art. No. 563002



Cold water, mobile - series 4x4 KD1540























Туре		KD1540-Premium
Voltage	3/400-415V/ 50Hz	► Hose-Reel
Operating pressure	30-280bar/ 3-28MPa	► 15m HP-Hose DN08 - 315bar
Max. pressure	310bar/ 31MPa	 Trigger-Gun with swivel Spray-Lance 900mm c/w Nozzle- Protection Stainless-Steel Jet-Nozzle 25° Spray-Lance 900mm c/w Rotary-Nozzle
Discharge capacity	300 - 1.500l/h	
Nozzle size	070	
Max. Inlet temperature	45°C	► 17l Water-Storage tank
Pump speed	1400rpm	 Water-Supply separation acc. water reg. Chemical supply in high-pressure Jet c/w Metering-valve
Connected load	13,8kW / 24A	Chemical supply in high pressure second interesting valve
Electrical protection	3x32A slow-blowing	
Weight net / with package		127 kg / 151 kg
Dimensions device / with package (LxWxH)		1020 x 620 x 1000 mm / 1050 x 760 x 1180 mm

Self-supporting, robust, rotation-moulded device-chassis, impact-resistant device-cover made of ABS, triplex-piston pump with brass pump head, high-performance ceramic piston, stainless-steel valves, leakage-return, start-stop system with switch-off delay, total-switch-off after 20min, unloader safety-valve c/w Infinitely variable pressure and quantity regulation, 4 large rubber wheels for rough terrain, with a patented wheel brake 2-way, storage possibility for all accessories, robust rotary on-off switch, 7,5m connection cable, removable ergonomic drawbar

Art. No.	553002
----------	--------



Cold water, mobile - series 4x4 KD2040























Туре		KD2040-Premium
Voltage	3/400-415V/ 50Hz	► Hose-Reel
Operating pressure	30-220bar/ 3-22MPa	► 15m HP-Hose DN10 - 315bar
Max. pressure	240bar/ 24MPa	 Trigger-Gun with swivel Spray-Lance 900mm c/w Nozzle- Protection Stainless-Steel Jet-Nozzle 25° Spray-Lance 900mm c/w Rotary-Nozzle
Discharge capacity	300 - 1.800l/h	
Nozzle size	100	
Max. Inlet temperature	45°C	▶ 17l Water-Storage tank
Pump speed	1400rpm	 Water-Supply separation acc. water reg. Chemical supply in high-pressure Jet c/w Metering-valve
Connected load	13,8kW / 24A	Chemical supply in might pressure section interesting valve
Electrical protection	3x32A slow-blowing	
Weight net / with package		131 kg / 155 kg
Dimensions device / with package (LxWxH)		1020 x 620 x 1000 mm / 1050 x 760 x 1180 mm

Self-supporting, robust, rotation-moulded device-chassis, impact-resistant device-cover made of ABS, triplex-piston pump with brass pump head, high-performance ceramic piston, stainless-steel valves, leakage-return, start-stop system with switch-off delay, total-switch-off after 20min, unloader safety-valve c/w Infinitely variable pressure and quantity regulation, 4 large rubber wheels for rough terrain, with a patented wheel brake 2-way, storage possibility for all accessories, robust rotary on-off switch, 7,5m connection cable, removable ergonomic drawbar

Art. No. 554002	Art. No.



Cold water, mobile - series 4x4

KD1140 - with stainless steel pump, hot water resistant





1400 U/min















INOX

Туре		KD1140-F-Standard	KD1140-F-Premium
Voltage	3/400-415V/ 50Hz	► 10m HP-Hose DN08 - 315bar blue	► Hose-Reel
Operating pressure	30-180bar / 3-18MPa	 Trigger-Gun with swivel Double Spray-Lance 900mm c/w Nozzle-Protection Stainless-Steel Jet-Nozzle 25° 25l Cleaning-Detergent tank Detergent-Supply c/w Low-Pressure Injector and metering-valve 	 15m HP-Hose DN08 - 315bar blue Trigger-Gun with swivel Double Spray-Lance 900mm c/w Nozzle-Protection Stainless-Steel Jet-Nozzle 25° Spray-Lance 900mm c/w Rotary-Nozzle 17l Water-Storage tank Water-Supply separation acc. water reg. Chemical supply in high-pressure Jet c/w
Max. pressure	200bar / 20 Mpa		
Discharge capacity	300 - 1.000l/h		
Nozzle size	055		
Max. Inlet temperature	80°C		
Pump speed	1400rpm		
Connected load	6,9kW / 12,5A		
Electrical protection	3x16A slow-blowing		Metering-valve
Weight net / with package	ge	89 kg / 113kg	97 kg / 121 kg
Dimensions device / with	package (LxWxH)	980 x 620 x 1000 mm / 1050 x 760 x 1180 mm	1020 x 620 x 1000 mm / 1050 x 760 x 1180 mm

Food appliance with abrasion resistant high pressure hose blue, self-supporting, robust, corrossions free, rotation-moulded device-chassis for food industry, stainless steel, impact-resistant device-cover made of ABS, triplex-piston pump with chrome, nickel plated pump head (hot water resistant), high-performance ceramic piston, stainless-steel valves, leakage-return, start-stop system with switch-off delay, total-switch-off after 20min, unloader safety-valve c/w Infinitely variable pressure and quantity regulation, 4 large rubber wheels for rough terrain, with a patented wheel brake 2-way, storage possibility for all accessories, robust rotary on-off switch, 7,5m connection cable, removable ergonomic drawbar stainless steel

Art. No.	551003	551004
ALC. NO.	331003	331004



Cold water, mobile, petrol operated - series KDB KDB940





3400 U/min





Туре		KDB940-Standard
Engine	Gasoline	▶ 10m HP-Hose DN08 - 315bar
Operating pressure	30-150bar/ 3-15MPa	► Trigger-Gun with swivel
Max. pressure	170bar/ 17MPa	➤ Spray-Lance 900mm c/w Vario- Nozzle ➤ Stainless-Steel Jet-Nozzle 25°
Discharge capacity	300 - 750l/h	► Detergent-Supply c/w Low-Pressure Injector and metering-valve
Nozzle size	043	
Max. Inlet temperature	45°C	
Pump speed	3400rpm	
Connected load	5,5h.p. Honda	
Electric-Starter	n/a.	
Weight net / with package	ge	39,1 kg / 34,7 kg
Dimensions device / with	package (LxWxH)	520x690x550 mm/ 771x458x926 mm

Robust, corrosion-resistant, self-supporting device chassis made of robust steel pipe galvanized and powder-coated, trip-lex-piston pump with brass pump head, high-performance ceramic piston, stainless-steel valves, 2-fold safety system, unloader safety-valve c/w Infinitely variable pressure and quantity regulation and safety-valve, 2, large ruber-pneumatic tires for rough terrain with rubber stand, external detergent supply

Art. No.	101940



Cold water, mobile, petrol operated - series KDB KDB1240













Туре		KDB1240-Standard	KDB1240-Premium
Engine	Gasoline	► 10m HP-Hose DN08 - 315bar	► Hose-Reel
Operating pressure	30-180bar/ 3-18MPa	 Trigger-Gun with swivel Spray-Lance 900mm c/w Vario- Nozzle Stainless-Steel Jet-Nozzle 25° Detergent-Supply c/w Low-Pressure Injector and metering-valve 	▶ 20m HP-Hose DN08 - 315bar
Max. pressure	200bar/ 20MPa		Trigger-Gun with swivelSpray-Lance 900mm c/w Vario- Nozz-
Discharge capacity	300 - 1000l/h		le
Nozzle size	050		 Stainless-Steel Jet-Nozzle 25° Spray-Lance 900mm c/w Rotary-
Max. Inlet temperature	45°C		
Pump speed	1400rpm		Nozzle ▶ Detergent-Supply c/w Low-Pressure
Connected load	13h.p. Honda		Injector and metering-valve
Electric-Starter	Option		_
Weight net / with packa	ge	94 kg / 107 kg	102 kg / 115 kg
Dimensions device / with	n package (LxWxH)	1000 x 740 x 770 mm / 1200 x 800 x 900 mm	1000 x 740 x 970 mm / 1200 x 800 x 1250 mm

Robust, corrosion-resistant, self-supporting device chassis, with tilt-proof equipment buggy, made of robust steel pipe galvanized and powder-coated, triplex-piston pump with brass pump head, high-performance ceramic piston, stainless-steel valves, leakage-return, gearbox for reducing the high-pressure pump speed, 2-fold safety system, unloader safety-valve c/w Infinitely variable pressure and quantity regulation and safety-valve, automatic load-idle speed control, 4 large ruber-pneumatic tires for rough terrain, external detergent supply

Art. No./ Retail price plus VAT	168001	168002
Art. No. device with electric-starter/ Retail		
price plus VAT	169001	169002



Cold water, mobile, petrol operated - series KDB / KDD KDB1540













Туре		KDB1540-Standard	KDB1540-Premium
Engine	Gasoline	▶ 10m HP-Hose DN08 - 315bar	► Hose-Reel
Operating pressure	30-280bar/ 3-28MPa	► Trigger-Gun with swivel	▶ 20m HP-Hose DN08 - 315bar
Max. pressure	300bar/ 30MPa	 Spray-Lance 900mm c/w Vario- Nozzle Stainless-Steel Jet-Nozzle 25° Detergent-Supply c/w Low-Pressure 	Trigger-Gun with swivelSpray-Lance 900mm c/w Vario- Nozz-
Discharge capacity	300 - 1000l/h		le
Nozzle size	034		➤ Stainless-Steel Jet-Nozzle 25°
Max. Inlet temperature	45°C	Injector and metering-valve	Spray-Lance 900mm c/w Rotary-
Pump speed	1400rpm		Nozzle ▶ Detergent-Supply c/w Low-Pressure
Connected load	18h.p. B&S 2-Cylinder		Injector and metering-valve
Electric-Starter	Option		-
Weight net / with packa	ge	96 kg / 103 kg	111 kg / 124 kg
Dimensions device / with	package (LxWxH)	1000 x 740 x 770 mm / 1200 x 800 x 900 mm	1000 x 740 x 970 mm / 1200 x 800 x 1250 mm

Robust, corrosion-resistant, self-supporting device chassis, with tilt-proof equipment buggy, made of robust steel pipe galvanized and powder-coated, triplex-piston pump with brass pump head, nickel plated, high-performance ceramic piston, stainless-steel valves, leakage-return, gearbox for reducing the high-pressure pump speed, 2-fold safety system, unloader safety-valve c/w Infinitely variable pressure and quantity regulation and safety-valve, automatic load-idle speed control, 4 large ruber-pneumatic tires for rough terrain, external detergent supply

Art. No./ Retail price plus VAT	170001	170002
Art. No. device with electric-starter/ Retail		
price plus VAT	171001	171002



Cold water, mobile, petrol operated - series KDB / KDD KDD1240













Туре		KDD1240-Standard	KDD1240-Premium	
Engine Operating pressure	Diesel 30-180bar/ 3-18MPa	► 10m HP-Hose DN08 - 315bar Trigger-Gun with swivel	► Hose-Reel ► 20m HP-Hose DN08 - 315bar	
Max. pressure	200bar/ 20MPa	Spray-Lance 900mm c/w Vario-		Spray-Lance 900mm c/w Vario-
Discharge capacity	300 - 1000l/h	► Stainless-Steel Jet-Nozzle 25°	Nozzle	
Nozzle size	050	► Detergent-Supply c/w Low-Pressure	► Stainless-Steel Jet-Nozzle 25°	
Max. Inlet temperature	45°C	Injector and metering-valve	► Spray-Lance 900mm c/w Rotary-	
Pump speed	1400rpm	► With electric starter	Nozzle ► Detergent-Supply c/w Low-Pressure	
Connected load	10h.p. Diesel Yanmar		Injector and metering-valve	
Electric-Starter	Starter-Generator		▶ With electric starter	
Weight net / with packa	ge	116 kg / 129 kg	124 kg / 137 kg	
Dimensions device / with	n package (LxWxH)	1000 x 740 x 770 mm / 1200 x 800 x 900 mm	1000 x 740 x 970 mm / 1200 x 800 x 1250 mm	

Robust, corrosion-resistant, self-supporting device chassis, with tilt-proof equipment buggy, made of robust steel pipe galvanized and powder-coated, triplex-piston pump with brass pump head, high-performance ceramic piston, stainless-steel valves, leakage-return, gearbox for reducing the high-pressure pump speed, 2-fold safety system, unloader safety-valve c/w Infinitely variable pressure and quantity regulation and safety-valve, automatic load-idle speed control, 4 large ruber-pneumatic tires for rough terrain, external detergent supply

Art. No.	174001	174002



Hot water, mobile, oil heated - series Etronic I HD623





1400 U/min







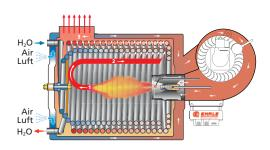












Туре		HD623-Standard	HD623-Premium	
Voltage	1/ 230V / 50Hz	► Etronic I - Controls	► Etronic I - Controls	
Operating pressure	30-160bar/ 3-16MPa	 10m HP-Hose DN08 - 315bar Trigger-Gun with swivel Spray-Lance 900mm c/w Nozzle- Protection Stainless-Steel Jet-Nozzle 25° Water-Supply separation acc. water reg. Chemical supply in high-pressure Jet c/w Metering-valve 	 Hose-Reel 20m HP-Hose DN08 - 315bar Trigger-Gun with swivel 	
Max. pressure	180bar/ 18MPa			
Discharge capacity	300 - 600l/h		Trigger-Gun with swivelSpray-Lance 900mm c/w Nozzle- Pro-	
Nozzle size	034		tection Stainless-Steel Jet-Nozzle 25° Spray-Lance 900mm c/w Rotary-Nozzle Water-Supply separation acc. water reg.	
Hot water capacity	30 - 98°C			
Pump speed	1400rpm			
Connected load	3,1kW / 15,1A		 Chemical supply in high-pressure Jet c/w 	
Electrical protection	16A slow-blowing		Metering-valve	
Weight net / with pack	age	149 kg / 170 kg	158 kg / 179 kg	
Dimensions device / wit	h package (LxWxH)	1070 x 735 x 1020 mm / 1160 x 770 x 960 mm	1070 x 735 x 1310 mm / 1160 x 770 x 1350 mm	

Robust, corrosion-resistant, self-supporting device chassis, impact-resistant device-cover made of ABS, triplex-piston pump with brass pump head, nickel plated, high-performance ceramic piston, stainless-steel valves, leakage-return, Etronic I - controls: "Start-stop system with switch-off delay, total-switch-off after 20min" 2 motors system (independent of the direction of rotation) separately for H.P.-Pump and heating, unloader safety-valve c/w infinitely variable pressure and quantity regulation, 4 large rubber wheels for rough terrain, with a patented wheel brake 2-way, storage possibility for all accessories, integrated diesel-tank 25l, integrated detergent-tank 20l, robust rotary on-off switch, 7,5m connection cable, removable ergonomic drawbar

Art. No.	497001	497002
ALL NO.	737001	



Hot water, mobile, oil heated - series Etronic I HD 640





1400 U/min







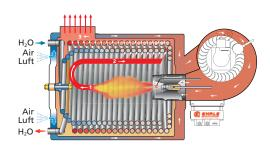












Туре		HD640-Standard	HD640-Premium
Voltage	3/400-415V/ 50Hz	► Etronic I - Controls	► Etronic I - Controls
Operating pressure	30-180bar/ 3-18MPa	▶ 10m HP-Hose DN08 - 315bar	► Hose-Reel
Max. pressure	200bar/ 20MPa	Trigger-Gun with swivelSpray-Lance 900mm c/w Nozzle- Pro-	20m HP-Hose DN08 - 315barTrigger-Gun with swivel
Discharge capacity	300 - 600l/h	tection	Spray-Lance 900mm c/w Nozzle- Pro-
Nozzle size	034	► Stainless-Steel Jet-Nozzle 25°	tection
Hot water capacity	30 - 98°C	► Water-Supply separation acc. water reg.	► Stainless-Steel Jet-Nozzle 25°
Pump speed	1400rpm	► Chemical supply in high-pressure Jet c/w Metering-valve	Spray-Lance 900mm c/w Rotary-NozzleWater-Supply separation acc. water reg.
Connected load	4,6kW / 8,0A	ivictering valve	 Chemical supply in high-pressure Jet c/w
Electrical protection	3x16A slow-blowing		Metering-valve
Weight net / with packa	ge	157 kg / 178 kg	167 kg / 187 kg
Dimensions device / with	n package (LxWxH)	1070 x 735 x 1020 mm / 1160 x 770 x 960 mm	1070 x 735 x 1310 mm / 1160 x 770 x 1350 mm

Robust, corrosion-resistant, self-supporting device chassis, impact-resistant device-cover made of ABS, triplex-piston pump with brass pump head, nickel plated, high-performance ceramic piston, stainless-steel valves, leakage-return, Etronic I - controls: (Start-stop system with switch-off delay, total-switch-off after 20min) 2 motors system (independent of the direction of rotation) separately for H.P.-Pump and heating, unloader safety-valve c/w infinitely variable pressure and quantity regulation, 4 large rubber wheels for rough terrain, with a patented wheel brake 2-way, storage possibility for all accessories, integrated diesel-tank 25I, integrated detergent-tank 20I, robust rotary on-off switch, 7,5m connection cable, removable ergonomic drawbar

Art. No.	412001	412002
A1 C. 140.	712001	712002



Hot water, mobile, oil heated - series Etronic II HD823





1400 U/min











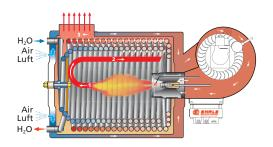












Туре		HD823-Standard	HD823-Premium
Voltage	1/ 230V / 50Hz	► Etronic II - Controls	► Etronic II - Controls
Operating pressure	30-140bar/ 3-14MPa	► 10m HP-Hose DN08 - 315bar	► Hose-Reel
Max. pressure	165bar/ 16,5MPa	► Trigger-Gun with swivel► Spray-Lance 900mm c/w Nozzle- Pro-	20m HP-Hose DN08 - 315barTrigger-Gun with swivel
Discharge capacity	300 - 720l/h	tection	Spray-Lance 900mm c/w Nozzle- Pro-
Nozzle size	045	► Stainless-Steel Jet-Nozzle 25°	tection
Hot water capacity	30 - 98°C (150°C)	► Water-Supply separation acc. water reg.	
Pump speed	1400rpm	 Chemical supply in high-pressure Jet c/w Metering-valve 	Spray-Lance 900mm c/w Rotary-NozzleWater-Supply separation acc. water reg.
Connected load	3,4kW / 15A		► Chemical supply in high-pressure Jet c/w
Electrical protection	16A slow-blowing		Metering-valve
Weight net / with pack	age	158 kg / 179 kg	167 kg / 188 kg
Dimensions device / wit	h package (LxWxH)	1070 x 735 x 1020 mm / 1160 x 770 x 960 mm	1070 x 735 x 1310 mm / 1160 x 770 x 1350 mm

Robust, corrosion-resistant, self-supporting device chassis, impact-resistant device-cover made of ABS, triplex-piston pump with brass pump head, nickel plated, high-performance ceramic piston, stainless-steel valves, leakage-return, Etronic II - controls: (Start-stop system with switch-off delay, total-switch-off after 20min OPH-counter with service information, low-water cut-off, low-fuel cut-off, optical flame monitoring with photoelectric cell and fault indicator-light, steam-stage) 2 motors system (independent of the direction of rotation) separately for H.P.-Pump and heating, unloader safety-valve c/w Infinitely variable pressure and quantity regulation, 4 large rubber wheels for rough terrain, with a patented wheel brake 2-way, storage possibility for all accessories, integrated diesel-tank 25I, integrated detergent-tank 20I, robust rotary on-off switch, 7,5m connection cable, removable ergonomic drawbar

Art. No.	496001	496002



Hot water, mobile, oil heated - series Etronic II HD940





1400 U/min











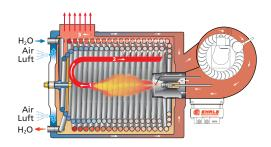












Туре		HD940-Standard	HD940-Premium
Voltage	3/400-415V/ 50Hz	► Etronic II - Controls	► Etronic II - Controls
Operating pressure	30-190bar/ 3-19MPa	► 10m HP-Hose DN08 - 315bar	► Hose-Reel
Max. pressure	210bar/ 21MPa	► Trigger-Gun with swivel► Spray-Lance 900mm c/w Nozzle- Pro-	20m HP-Hose DN08 - 315barTrigger-Gun with swivel
Discharge capacity	300 - 840l/h	tection	► Spray-Lance 900mm c/w Nozzle- Pro-
Nozzle size	045	► Stainless-Steel Jet-Nozzle 25°	tection
Hot water capacity	30 - 98°C (150°C)	► Water-Supply separation acc. water reg.	
Pump speed	1400rpm	 Chemical supply in high-pressure Jet c/w Metering-valve 	 Spray-Lance 900mm c/w Rotary-Nozzle Water-Supply separation acc. water req.
Connected load	5,4kW / 10,1A	g raine	► Chemical supply in high-pressure Jet c/w
Electrical protection	3x16A slow-blowing		Metering-valve
Weight net / with pack	age	159 kg / 180 kg	168 kg / 189 kg
Dimensions device / wit	h package (LxWxH)	1070 x 735 x 1020 mm / 1160 x 770 x 960 mm	1070 x 735 x 1310 mm / 1160 x 770 x 1350 mm

Robust, corrosion-resistant, self-supporting device chassis, impact-resistant device-cover made of ABS, triplex-piston pump with brass pump head, nickel plated, high-performance ceramic piston, stainless-steel valves, leakage-return, Etronic II - controls: (Start-stop system with switch-off delay, total-switch-off after 20min, OPH-counter with service information, low-water cut-off, low-fuel cut-off, optical flame monitoring with photoelectric cell and fault indicator-light, steam-stage) 2 motors system (independent of the direction of rotation) separately for H.P.-Pump and heating, unloader safety-valve c/w Infinitely variable pressure and quantity regulation, 4 large rubber wheels for rough terrain, with a patented wheel brake 2-way, storage possibility for all accessories, integrated diesel-tank 25I, integrated detergent-tank 20I, robust rotary on-off switch, 7,5m connection cable, removable ergonomic drawbar

Art. No.	442001	442002
ALC. NO.	442001	442002



Hot water, mobile, oil heated - series Etronic II HD1140





1400 U/min











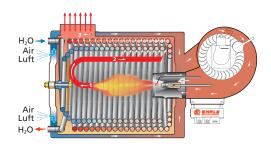












Туре		HD1140-Standard	HD1140-Premium
Voltage	3/400-415V/ 50Hz	► Etronic II - Controls	► Etronic II - Controls
Operating pressure	30-230bar/ 3-23MPa	► 10m HP-Hose DN08 - 315bar	► Hose-Reel
Max. pressure	250bar/ 25MPa	Trigger-Gun with swivelSpray-Lance 900mm c/w Nozzle-	20m HP-Hose DN08 - 315barTrigger-Gun with swivel
Discharge capacity	300 - 1000l/h	Protection	► Spray-Lance 900mm c/w Nozzle- Pro-
Nozzle size	045	 Stainless-Steel Jet-Nozzle 25° 	tection
Hot water capacity	30 - 98°C (150°C)	► Water-Supply separation acc. water reg.	
Pump speed	1400rpm	 Chemical supply in high-pressure Jet dw Metering-valve 	 Spray-Lance 900mm c/w Rotary-Nozzle Water-Supply separation acc. water reg.
Connected load	7,6kW / 14,1A	g raive	► Chemical supply in high-pressure Jet c/w
Electrical protection	3x16A slow-blowing		Metering-valve
Weight net / with pack	age	178 kg / 199 kg	187 kg / 208 kg
Dimensions device / wit	th package (LxWxH)	1070 x 735 x 1020 mm / 1160 x 770 x 960 mm	1070 x 735 x 1310 mm / 1160 x 770 x 1350 mm

Robust, corrosion-resistant, self-supporting device chassis, impact-resistant device-cover made of ABS, triplex-piston pump with brass pump head, nickel plated, high-performance ceramic piston, stainless-steel valves, leakage-return, Etronic II - controls: (Start-stop system with switch-off delay, total-switch-off after 20min, OPH-counter with service information, low-water cut-off, low-fuel cut-off, optical flame monitoring with photoelectric cell and fault indicator-light, steam-stage) 2 motors system (independent of the direction of rotation) separately for H.P.-Pump and heating, unloader safety-valve c/w Infinitely variable pressure and quantity regulation, 4 large rubber wheels for rough terrain, with a patented wheel brake 2-way, storage possibility for all accessories, integrated diesel-tank 25I, integrated detergent-tank 20I, robust rotary on-off switch, 7,5m connection cable, removable ergonomic drawbar

Art. No.	410001	410002
ALC. NO.	710001	1 10002



Hot water, mobile, oil heated - series Etronic II HD1240





1400 U/min











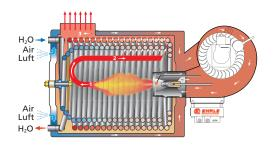












Туре		HD1240-Standard	HD1240-Premium
Voltage	3/400-415V/ 50Hz	► Etronic II - Controls	► Etronic II - Controls
Operating pressure	30-160bar/ 3-16MPa	► 10m HP-Hose DN08 - 315bar	► Hose-Reel ► 20m HP-Hose DN08 - 315bar
Max. pressure	180bar/ 18MPa	► Trigger-Gun with swivel► Spray-Lance 900mm c/w Nozzle- Pro-	
Discharge capacity	300 - 1200l/h	tection	➤ Spray-Lance 900mm c/w Nozzle- Pro-
Nozzle size	070	► Stainless-Steel Jet-Nozzle 25°	tection
Hot water capacity	30 - 98°C (150°C)	Water-Supply separation acc. water reg.Chemical supply in high-pressure Jet c/w	
Pump speed	1400rpm	Metering-valve	 Water-Supply separation acc. water re
Connected load	7,6kW / 14,1A		► Chemical supply in high-pressure Jet c/w
Electrical protection	3x16A slow-blowing		Metering-valve
Weight net / with packa	ge	177 kg / 198 kg	186 kg / 207 kg
Dimensions device / with	package (LxWxH)	1070 x 735 x 1020 mm / 1160 x 770 x 960 mm	1070 x 735 x 1310 mm / 1160 x 770 x 1350 mm

Robust, corrosion-resistant, self-supporting device chassis, impact-resistant device-cover made of ABS, triplex-piston pump with brass pump head, nickel plated, high-performance ceramic piston, stainless-steel valves, leakage-return, Etronic II - controls: (Start-stop system with switch-off delay, total-switch-off after 20min, OPH-counter with service information, low-water cut-off, low-fuel cut-off, optical flame monitoring with photoelectric cell and fault indicator-light, steam-stage) 2 motors system (independent of the direction of rotation) separately for H.P.-Pump and heating, unloader safety-valve c/w Infinitely variable pressure and quantity regulation, 4 large rubber wheels for rough terrain, with a patented wheel brake 2-way, storage possibility for all accessories, integrated diesel-tank 25I, integrated detergent-tank 20I, robust rotary on-off switch, 7,5m connection cable, removable ergonomic drawbar

Art. No.	411001	411002
ALC: NO.	111001	111002



Hot water, mobile, electric heated - series HDE HDE840 12 kW



-nuun•

1400 U/min



TOTAL STOP











Туре		HDE840 12kW-Standard	HDE840 12kW-Premium
Voltage Operating pressure Max. pressure Discharge capacity Nozzle size Heating capacity Hot water capacity Pump speed Connected load	3/400-415V/ 50Hz 30-140bar/ 3-14MPa 160bar/ 16MPa 300 - 720I/h 045 12kW 30 - 80°C 1400rpm 16,8kW / 26,2A	 Etronic II - Controls 10m HP-Hose DN08 - 315bar Trigger-Gun with swivel Spray-Lance 900mm c/w Nozzle- Protection Stainless-Steel Jet-Nozzle 25° Water-Supply separation acc. water reg. Chemical supply in high-pressure Jet c/w Metering-valve 	 Etronic II - Controls Hose-Reel 20m HP-Hose DN08 - 315bar Trigger-Gun with swivel Spray-Lance 900mm c/w Nozzle- Protection Stainless-Steel Jet-Nozzle 25° Spray-Lance 900mm c/w Rotary-Nozzle Water-Supply separation acc. water reg. Chemical supply in high-pressure Jet c/w Metering-valve
Electrical protection	3x32A slow-blowing		3
Weight net / with packa	age	119 kg / 140 kg	128 kg / 149 kg
Dimensions device / with	n package (LxWxH)	1070 x 735 x 785 mm / 1160 x 770 x 960 mm	1070 x 735 x 1310 mm / 1160 x 770 x 1350 mm

Robust, corrosion-resistant, self-supporting device chassis, impact-resistant device-cover made of ABS, stainless-steel hotwater-boiler with 65l capacity with pre-heating and buffer storage for immediate hot-water use and hot-water preparation during stand-by operation, triplex-piston pump with chrome nickel pump head (hot-water resistant), high-performance ceramic piston, stainless-steel valves, leakage-return, Etronic II - controls: (start-stop system with switch-off delay, stand-by system for heating, low-water cut-off), unloader safety-valve c/w Infinitely variable pressure and quantity regulation, 4 large rubber wheels for rough terrain, with a patented wheel brake 2-way, storage possibility for all accessories, 2 integrated detergent-tank with 20l capacity, 2-stage rotary on-off switch with stand-by function, 7,5m connection cable, removable ergonomic drawbar

Art. No.	106001	106002



Hot water, mobile, electric heated - series HDE HDE840 18 kW





1400 U/min















Туре		HDE840 18kW-Standard	HDE840 18kW-Premium
Voltage	3/400-415V/ 50Hz	► Etronic II - Controls	► Etronic II - Controls
Operating pressure	30-140bar/ 3-14MPa	▶ 10m HP-Hose DN08 - 315bar	► Hose-Reel
Max. pressure	160bar/ 16MPa	Trigger-Gun with swivelSpray-Lance 900mm c/w Nozzle- Pro-	20m HP-Hose DN08 - 315barTrigger-Gun with swivel
Discharge capacity	300 - 720l/h	tection	Spray-Lance 900mm c/w Nozzle- Pro-
Nozzle size	045	 Stainless-Steel Jet-Nozzle 25° 	tection
Heating capacity	18kW	► Water-Supply separation acc. water reg.	► Stainless-Steel Jet-Nozzle 25°
Hot water capacity	30 - 80°C	 Chemical supply in high-pressure Jet c/w Metering-valve 	Spray-Lance 900mm c/w Ro- tary-Nozzle
Pump speed	1400rpm	Wietering valve	Water-Supply separation acc. water reg.
Connected load	22,8kW / 35,2A		► Chemical supply in high-pressure Jet c/w
Electrical protection	3x50A slow-blowing		Metering-valve
Weight net / with packa	age	121 kg / 142 kg	130 kg / 151 kg
Dimensions device / wit	h package (LxWxH)	1070 x 735 x 785 mm / 1160 x 770 x 960 mm	1070 x 735 x 1310 mm / 1160 x 770 x 1350 mm

Robust, corrosion-resistant, self-supporting device chassis, impact-resistant device-cover made of ABS, stainless-steel hotwater-boiler with 65l capacity with pre-heating and buffer storage for immediate hot-water use and hot-water preparation during stand-by operation, triplex-piston pump with chrome nickel pump head (hot-water resistant), high-performance ceramic piston, stainless-steel valves, leakage-return, Etronic II - controls: (start-stop system with switch-off delay, stand-by system for heating, low-water cut-off), unloader safety-valve c/w Infinitely variable pressure and quantity regulation, 4 large rubber wheels for rough terrain, with a patented wheel brake 2-way, storage possibility for all accessories, 2 integrated detergent-tank with 20l capacity, 2-stage rotary on-off switch with stand-by function, 7,5m connection cable, removable ergonomic drawbar

Art. No.	107001	107002	



Hot water, mobile, electric heated - series HDE HDE840 24kW





1400 U/min















Туре		HDE840 24kW-Standard	HDE840 24kW-Premium
Voltage Operating pressure Max. pressure Discharge capacity Nozzle size Heating capacity	3/400-415V/ 50Hz 30-140bar/ 3-14MPa 160bar/ 16MPa 300 - 720I/h 045 24kW	 ► Etronic II - Controls ► 10m HP-Hose DN08 - 315bar ► Trigger-Gun with swivel ► Spray-Lance 900mm c/w Nozzle- Protection ► Stainless-Steel Jet-Nozzle 25° ► Water-Supply separation acc. water reg. ► Chemical supply in high-pressure Jet c/w 	Etronic II - Controls Hose-Reel 20m HP-Hose DN08 - 315bar Trigger-Gun with swivel Spray-Lance 900mm c/w Nozzle- Protection Stainless-Steel Jet-Nozzle 25° Spray-Lance 900mm c/w Ro-
Pump speed Connected load Electrical protection	30 - 80°C 1400rpm 28,8kW / 44A 3x50A slow-blowing	Metering-valve	tary-Nozzle ► Water-Supply separation acc. water reg. ► Chemical supply in high-pressure Jet c/w Metering-valve
Weight net / with packa	ige	124 kg / 145 kg	133 kg / 154 kg
Dimensions device / with	n package (LxWxH)	1070 x 735 x 785 mm / 1160 x 770 x 960 mm	1070 x 735 x 1310 mm / 1160 x 770 x 1350 mm

Robust, corrosion-resistant, self-supporting device chassis, impact-resistant device-cover made of ABS, stainless-steel hotwater-boiler with 65l capacity with pre-heating and buffer storage for immediate hot-water use and hot-water preparation during stand-by operation, triplex-piston pump with chrome nickel pump head (hot-water resistant), high-performance ceramic piston, stainless-steel valves, leakage-return, Etronic II - controls: (start-stop system with switch-off delay, stand-by system for heating, low-water cut-off), unloader safety-valve c/w Infinitely variable pressure and quantity regulation, 4 large rubber wheels for rough terrain, with a patented wheel brake 2-way, storage possibility for all accessories, 2 integrated detergent-tank with 20l capacity, 2-stage rotary on-off switch with stand-by function, 7,5m connection cable, removable ergonomic drawbar

Art. No. 108001 108002			
	Art. No.		



Hot water, mobile, electric heated - series HDE HDE840-F 24 kW - food version, hot water resistant





1400 U/min















INOX

Gerätetyp		HDE840-F 24kW-Standard	HDE840-F 24kW-Premium
Voltage Operating pressure Max. pressure Discharge capacity Nozzle size Heating capacity	3/400-415V/ 50Hz 30-140bar/ 3-14MPa 160bar/ 16MPa 300 - 720l/h 045 24kW	 Etronic II - Controls 10m HP-Hose DN08 - 315bar blue Trigger-Gun with swivel Double Spray-Lance 900mm c/w Nozzle-Protection Stainless-Steel Jet-Nozzle 25° Water-Supply separation acc. water reg. 	 Etronic II - Controls Hose-Reel 20m HP-Hose DN08 - 315bar blue Trigger-Gun with swivel Double Spray-Lance 900mm c/w Nozzle-Protection Stainless-Steel Jet-Nozzle 25°
Pump speed Connected load Electrical protection	30 - 80°C 1400U/min 28,8kW / 44A 3x50A träge	 Chemical supply in high-pressure Jet c/w Metering-valve 	 Spray-Lance 900mm c/w Rotary-Nozzle Water-Supply separation acc. water reg. Chemical supply in high-pressure Jet c/w Metering-valve
Weight net / with pack	age	124 kg / 145 kg	133 kg / 154 kg
Dimensions device / wit	h package (LxWxH)	1070 x 735 x 785 mm / 1160 x 770 x 960 mm	1070 x 735 x 1310 mm / 1160 x 770 x 1350 mm

Food appliance with abrasion resistant high pressure hose blue, self-supporting, robust, corrossions free, rotation-moulded device-chassis for food industry, stainless steel, impact-resistant device-cover made of ABS, stainless-steel hotwater-boiler with 65I capacity with pre-heating and buffer storage for immediate hot-water use and hot-water preparation during stand-by operation. Triplex-piston pump with chrome nickel pump head (hot-water resistant), high-performance ceramic piston, stainless-steel valves, leakage-return, Etronic II - controls: (start-stop system with switch-off delay, stand-by system for heating, low-water cut-off), unloader safety-valve c/w Infinitely variable pressure and quantity regulation, 4 large rubber wheels for rough terrain, with a patented wheel brake 2-way, storage possibility for all accessories, 2 integrated detergent-tank with 20I capacity, 2-stage rotary on-off switch with stand-by function, 7,5m connection cable, removable ergonomic drawbar stainless steel

Artikel-Nr. 108003	108004



Hot water, mobile, oil heated wih engine series HDB - HDB1240

















Туре		HDB1240-Standard	HDB1240-Premium
Engine Operating pressure Max. pressure Discharge capacity Nozzle size Hot water heating Pump speed Connected load Electric-Starter	Gasoline 30-180bar/ 3-18MPa 200bar/ 20MPa 300 - 1000l/h 050 30 - 98°C 1400rpm 13h.p. Gasoline Honda Option	 10m HP-Hose DN08 - 315bar Trigger-Gun with swivel Spray-Lance 900mm c/w Nozzle- Protection Stainless-Steel Jet-Nozzle 25° Water-Supply separation acc. water reg. Chemical supply in high-pressure Jet c/w Metering-valve 	 Hose-Reel 20m HP-Hose DN08 - 315bar Trigger-Gun with swivel Spray-Lance 900mm c/w Nozzle- Protection Stainless-Steel Jet-Nozzle 25° Spray-Lance 900mm c/w Rotary-Nozzle Water-Supply separation acc. water reg. Chemical supply in high-pressure Jet c/w Metering-valve
Weight net / with package		216 kg / 229 kg	224 kg / 237 kg
Dimensions device / with	package (LxWxH)	1200 x 800 x 800 mm / 1210 x 810 x 960 mm	1200 x 800 x 800 mm / 1210 x 810 x 1350 mm

Robust, corrosion-resistant, self-supporting device chassis, impact-resistant device-cover made of steel galvanized and powder-coated, triplex-piston pump with brass pump head, high-performance ceramic piston, stainless-steel valves, leakage-return, gearbox for reducing the high-pressure pump speed, separately driven burner motor for heating, 4-fold safety system, consisting of pressure-switch, unloader safety-valve c/w Infinitely variable pressure and quantity regulation, safety-valve and thermostat, automatic load-idle speed control, 4 large ruber-pneumatic tires for rough terrain, storage possibility for all accessories, removable standard diesel-canister 20l, external 2-way detergent supply, removable ergonomic drawbar

Art. No.	138001	138002
Art. No. device with electric-starter	139001	139002



Hot water, mobile, oil heated wih engine series HDB - HDB1540

















Туре		HDB1540-Standard	HDB1540-Premium
Engine Operating pressure Max. pressure Discharge capacity Nozzle size Hot water heating Pump speed Connected load Electric-Starter	Gasoline 30-280bar/ 3-28MPa 300bar/ 30MPa 300 - 1000l/h 034 30 - 98°C 1400rpm 18h.p. B&S Option	 10m HP-Hose DN08 - 315bar Trigger-Gun with swivel Spray-Lance 900mm c/w Nozzle- Protection Stainless-Steel Jet-Nozzle 25° Water-Supply separation acc. water reg. Chemical supply in high-pressure Jet c/w Metering-valve 	 Hose-Reel 20m HP-Hose DN08 - 315bar Trigger-Gun with swivel Spray-Lance 900mm c/w Nozzle- Protection Stainless-Steel Jet-Nozzle 25° Spray-Lance 900mm c/w Rotary-Nozzle Water-Supply separation acc. water reg. Chemical supply in high-pressure Jet c/w Metering-valve
Weight net / with package		206 kg / 234 kg	215 kg / 243 kg
Dimensions device / with	package (LxWxH)	1200 x 800 x 800 mm / 1210 x 810 x 960 mm	1200 x 800 x 800 mm / 1210 x 810 x 1350 mm

Robust, corrosion-resistant, self-supporting device chassis, impact-resistant device-cover made of steel galvanized and powder-coated, triplex-piston pump with brass pump head, high-performance ceramic piston, stainless-steel valves, leakage-return, gearbox for reducing the high-pressure pump speed, separately driven burner motor for heating, 4-fold safety system, consisting of pressure-switch, unloader safety-valve c/w Infinitely variable pressure and quantity regulation, safety-valve and thermostat, automatic load-idle speed control, 4 large ruber-pneumatic tires for rough terrain, storage possibility for all accessories, removable standard diesel-canister 20l, external 2-way detergent supply, removable ergonomic drawbar

Art. No.	164001	164002
Art. No. device with electric-starter	165001	165002€



Hot water, mobile, oil heated wih engine series HDB - HDD1240

















Туре		HDD1240-Standard	HDD1240-Premium
Engine	Diesel	▶ 10m HP-Hose DN08 - 315bar	► Hose-Reel
Operating pressure	30-180bar/ 3-18MPa	► Trigger-Gun with swivel	▶ 20m HP-Hose DN08 - 315bar
Max. pressure	200bar/ 20MPa	► Spray-Lance 900mm c/w Nozzle- Protection	Trigger-Gun with swivelSpray-Lance 900mm c/w Nozzle-
Discharge capacity	300 - 1000l/h	Stainless-Steel Jet-Nozzle 25°	Protection
Nozzle size	050	 Water-Supply separation acc. water reg. Chemical supply in high-pressure Jet own Metering-valve With electric-starter 	Stainless-Steel Jet-Nozzle 25°
Hot water heating	30 - 98°C		Spray-Lance 900mm c/w Rotary-NozzleWater-Supply separation acc. water reg.
Pump speed	1400rpm		 Water-Supply separation acc. water reg Chemical supply in high-pressure Jet c/V
Connected load	10h.p. Diesel Yanmar		Metering-valve
Electric-Starter	Starter-Generartor		➤ With electric-starter
Weight net / with packa	ge	238 kg / 251 kg	246 kg / 259 kg
Dimensions device / with	package (LxWxH)	1200 x 800 x 735 mm / 1210 x 810 x 1160 mm	1200 x 800 x 1005 mm / 1210 x 810 x 1350 mm

Robust, corrosion-resistant, self-supporting device chassis, impact-resistant device-cover made of steel galvanized and powder-coated, triplex-piston pump with brass pump head, high-performance ceramic piston, stainless-steel valves, leakage-return, gearbox for reducing the high-pressure pump speed, separately driven burner motor for heating, 4-fold safety system, consisting of pressure-switch, unloader safety-valve c/w Infinitely variable pressure and quantity regulation, safety-valve and thermostat, automatic load-idle speed control, 4 large ruber-pneumatic tires for rough terrain, storage possibility for all accessories, removable standard diesel-canister 20l, external 2-way detergent supply, removable ergonomic drawbar

Art. No.	158001	158002



High pressure cleaner Cold water, stationary - series KS

KS823 - hot water resistant

















The better way to clean	THE STATE OF THE S

Туре		KS823	KS823-INOX
Voltage	1/ 230V / 50Hz	► 10m HP-Hose DN08 - 315bar	► Stainless Steel (Food-Safe)
Operating pressure	30-120bar/ 3-12MPa	Trigger-Gun with swivel	► 10m HP-Hose DN08 - 315bar
Max. pressure	140bar/ 14MPa	► Spray-Lance 900mm c/w Nozzle- Protection	Trigger-Gun with swivelSpray-Lance 900mm c/w Nozzle- Pro-
Discharge capacity	300 - 720l/h	► Stainless-Steel Jet-Nozzle 25°	tection
Nozzle size	050	4l Water-Storage tank	 Stainless-Steel Jet-Nozzle 25°
Max. Inlet temperature	80°C	 Water-Supply separation acc. water reg. Chemical supply in high-pressure Jet c/w 	
Pump speed	1400rpm	Metering-valve	 Chemical supply in high-pressure Jet c/w
Connected load	2,6kW / 12,8A		Metering-valve
Electrical protection	16A träge		
Weight net / with packa	ge	102 kg/ 116 kg	102 kg/ 116 kg
Dimensions device / with	package (LxWxH)	780 x 510 x 540 mm / 1200 x 800 x 700 mm	780 x 510 x 540 mm / 1200 x 800 x 700 mm

Self-supporting, robust, device-chassis made from galvanized steel and powder-coated (option INOX: device-chassis made out of stainless-steel), wall-bracket, drawable technic-tablar on telescopic rails, triplex-piston pump with brass pump head, hot-water resistant up to 80°c, high-performance ceramic piston, stainless-steel valves, leakage-return, start-stop system with switchoff delay, total-switch-off after 20min with leakage-recognition, unloader safety-valve c/w Infinitely variable pressure and quantity regulation, robust rotary on-off switch, 7,5m connection cable

Art. No.	157	157000
ALC. NO.	137	137000



High pressure cleaner Cold water, stationary - series KS

KS1140 - hot water resistant



















Туре		KS1140	KS1140-INOX
Voltage	3/400-415V/ 50Hz	▶ 10m HP-Hose DN08 - 315bar	► Stainless Steel (Food-Safe)
Operating pressure	30-180bar/ 3-18MPa	► Trigger-Gun with swivel	► 10m HP-Hose DN08 - 315bar
Max. pressure	200bar/ 20MPa	► Spray-Lance 900mm c/w Nozzle- Protection	Trigger-Gun with swivelSpray-Lance 900mm c/w Nozzle- Pro-
Discharge capacity	300 - 1000l/h	► Stainless-Steel Jet-Nozzle 25°	tection
Nozzle size	055	▶ 4l Water-Storage tank	► Stainless-Steel Jet-Nozzle 25°
Max. Inlet temperature	80°C	 Water-Supply separation acc. water reg. Chemical supply in high-pressure Jet c/w Metering-valve 	 4l Water-Storage tank Water-Supply separation acc. water reg. Chemical supply in high-pressure Jet c/w
Pump speed	1400rpm		
Connected load	6,5kW / 11,7A	Trictering valve	Metering-valve
Electrical protection	3x16A slow-blowing		
Weight net / with packa	ge	112 kg / 126 kg	112 kg / 126 kg
Dimensions device / with	n package (LxWxH)	780 x 510 x 540 mm / 1200 x 800 x 700 mm	780 x 510 x 540 mm / 1200 x 800 x 700 mm

Self-supporting, robust, device-chassis made from galvanized steel and powder-coated (option INOX: device-chassis made out of stainless-steel), wall-bracket, drawable technic-tablar on telescopic rails, triplex-piston pump with brass pump head, hot-water resistant up to 80°c, high-performance ceramic piston, stainless-steel valves, leakage-return, start-stop system with switchoff delay, total-switch-off after 20min with leakage-recognition, unloader safety-valve c/w Infinitely variable pressure and quantity regulation, robust rotary on-off switch, 7,5m connection cable

	455	155000
Art. No.	155	155000



Cold water, stationary - series KSM KSM1840 – hot water resistant

















Туре		KSM1840	KSM1840-INOX
Voltage	3/400-415V/ 50Hz	➤ 7" Touch-Screen Monitor	► Stainless Steel (Food-Safe)
Operating pressure	30-180bar/ 3-18MPa	► PLC Controls Siemens S7-1200	► 7" Touch-Screen Monitor
Max. pressure	200bar/ 20MPa	 Automatic Switch On and Off Cont- rol for high-pressure pumps 	 PLC Controls Siemens S7-1200 Automatic Switch On and Off Cont-
Discharge capacity	900 - 1800l/h	► Automatic Stand-By Operation	rol for high-pressure pumps
Nozzle size	2 x 050	Pressureless pipes in Stand-By	► Automatic Stand-By Operation
Max. Inlet temperature	80°C	Booster-Supply-Pump60l Water-Storage tank	Pressureless pipes in Stand-ByBooster-Supply-Pump
Pump speed	1400rpm	Water-Supply separation acc. water req.	► 60l Water-Storage tank
Connected load	14,0kW /25,5A	► Maintenance interval display	► Water-Supply separation acc. water reg.
Electrical protection	3x32A slow-blowing		► Maintenance interval display
Weight net / with package		493 kg/ –	493kg/ –
Dimensions device / with package (LxWxH)		1130 x 800 x 2090 mm / 1290 x 1040 x 2100 mm	1130 x 800 x 2090 mm / 1290 x 1040 x 2100 mm

Art. No.	1561	156101



Cold water, stationary - series KSM KSM2740 – hot water resistant

















Туре		KSM2740	KSM2740-INOX
Voltage	3/400-415V/ 50Hz	➤ 7" Touch-Screen Monitor	► Stainless Steel (Food-Safe)
Operating pressure	30-180bar/ 3-18MPa	PLC Controls Siemens S7-1200	► 7" Touch-Screen Monitor
Max. pressure	200bar/ 20MPa	 Automatic Switch On and Off Cont- rol for high-pressure pumps 	 PLC Controls Siemens S7-1200 Automatic Switch On and Off Cont-
Discharge capacity	900 - 2700l/h	► Automatic Stand-By Operation	rol for high-pressure pumps
Nozzle size	3 x 050	Pressureless pipes in Stand-By	Automatic Stand-By Operation
Max. Inlet temperature	80°C	Booster-Supply-Pump60l Water-Storage tank	Pressureless pipes in Stand-ByBooster-Supply-Pump
Pump speed	1400rpm	Water-Storage tankWater-Supply separation acc. water req.	Booster-Supply-Pump60l Water-Storage tank
Connected load	21,0kW /38A	► Maintenance interval display	 Water-Supply separation acc. water reg.
Electrical protection	3x50A slow-blowing		► Maintenance interval display
Weight net / with packa	ge	_	_
Dimensions device / with	package (LxWxH)	1130 x 800 x 2090 mm / 1290 x 1040 x 2100 mm	1130 x 800 x 2090 mm / 1290 x 1040 x 2100 mm

Art. No.	1562	156201



Cold water, stationary - series KSM KSM3640 – hot water resistant

















Туре		KSM3640	KSM3640-INOX
Voltage	3/400-415V/ 50Hz	► 7" Touch-Screen Monitor	► Stainless Steel (Food-Safe)
Operating pressure	30-180bar/ 3-18MPa	► PLC Controls Siemens S7-1200	► 7" Touch-Screen Monitor
Max. pressure	200bar/ 20MPa	 Automatic Switch On and Off Cont- rol for high-pressure pumps 	 PLC Controls Siemens S7-1200 Automatic Switch On and Off Cont-
Discharge capacity	900 - 3600l/h	► Automatic Stand-By Operation	rol for high-pressure pumps
Nozzle size	4 x 050	Pressureless pipes in Stand-By	 Automatic Stand-By Operation
Max. Inlet temperature	80°C	Booster-Supply-Pump60l Water-Storage tank	Pressureless pipes in Stand-ByBooster-Supply-Pump
Pump speed	1400rpm	Water-Storage tankWater-Supply separation acc. water reg.	60l Water-Storage tank
Connected load	27,0kW /50A	► Maintenance interval display	► Water-Supply separation acc. water reg.
Electrical protection	3x63A slow-blowing		► Maintenance interval display
Weight net / with package	ge	_	_
Dimensions device / with package (LxWxH)		2130 x 800 x 2090 mm/-	2130 x 800 x 2090 mm /-

Aut No	1563	150200
Art. No.	1503	156300



Cold water, stationary - series KSM KSM4540 – hot water resistant

















Туре		KSM4540	KSM4540-INOX
Voltage	3/400-415V/ 50Hz	➤ 7" Touch-Screen Monitor	Stainless Steel (Food-Safe)
Operating pressure	30-180bar/ 3-18MPa	► PLC Controls Siemens S7-1200	► 7" Touch-Screen Monitor
Max. pressure	200bar/ 20MPa	 Automatic Switch On and Off Cont- rol for high-pressure pumps 	 PLC Controls Siemens S7-1200 Automatic Switch On and Off Cont-
Discharge capacity	900 - 4500l/h	► Automatic Stand-By Operation	rol for high-pressure pumps
Nozzle size	5 x 050	Pressureless pipes in Stand-By	Automatic Stand-By Operation
Max. Inlet temperature	80°C	Booster-Supply-Pump60l Water-Storage tank	Pressureless pipes in Stand-By
Pump speed	1400rpm	60l Water-Storage tankWater-Supply separation acc. water reg.	Booster-Supply-Pump60l Water-Storage tank
Connected load	33,5kW /60,5A	► Maintenance interval display	Water-Supply separation acc. water reg.
Electrical protection	3x80A slow-blowing		► Maintenance interval display
Weight net / with package	ge	_	-
Dimensions device / with package (LxWxH)		2130 x 800 x 2090 mm /-	2130 x 800 x 2090 mm /-

Art. No.	1564	156400
ALC. NO.	1304	130400



Cold water, stationary - series KSM KSM5440 – hot water resistant

















Туре		KSM5440	KSM5440-INOX
Voltage	3/400-415V/ 50Hz	► 7" Touch-Screen Monitor	Stainless Steel (Food-Safe)
Operating pressure	30-180bar/ 3-18MPa	► PLC Controls Siemens S7-1200 Automatic Switch On and Off Cont-	7" Touch-Screen MonitorPLC Controls Siemens S7-1200
Max. pressure	200bar/ 20MPa	rol for high-pressure pumps	Automatic Switch On and Off Cont-
Discharge capacity	900 - 5400l/h	► Automatic Stand-By Operation	rol for high-pressure pumps
Nozzle size	6 x 050	Pressureless pipes in Stand-By	Automatic Stand-By Operation
Max. Inlet temperature	80°C	Booster-Supply-Pump60l Water-Storage tank	Pressureless pipes in Stand-ByBooster-Supply-Pump
Pump speed	1400rpm	Water-Storage tankWater-Supply separation acc. water reg.	► 60l Water-Storage tank
Connected load	40,0kW /72,5A	► Maintenance interval display	► Water-Supply separation acc. water reg.
Electrical protection	3x80A slow-blowing		► Maintenance interval display
Weight net / with package	ge	_	_
Dimensions device / with	package (LxWxH)	2130 x 800 x 2090 mm/-	2130 x 800 x 2090 mm / –

Art. No.	1565	156500
ALC: NO.	1505	130300




Cold water, stationary - Series KW KW1200









Туре		KW1200 P.T.O. driven	KW1200 Hydraulic driven
Drive		P.T.O. Shaft: 525rpm - i: 1:1,9	Hydraulic Power: 36l/min @ 180bar
Power Consumption		6,5kW / 9hp	11kW / 15hp
Mounting / Connection		Plate Size 3 - P.T.O. 1 3/8"	2m DN16/BG3 - DN12/BG3
Operating pressure	30-180bar / 3-18MPa	▶ 20m HP-Hose DN08 - 315bar	➤ 20m HP-Hose DN08 - 315bar
Max. pressure	200bar / 20Mpa	 Trigger-Gun with swivel Spray-Lance 900mm c/w Adjustable nozzle Stainless-Steel Jet-Nozzle 25° Spray-Lance 900mm c/w Rotary-Nozzle Detergent-Supply c/w Low-Pressure 	 Trigger-Gun with swivel Spray-Lance 900mm c/w Adjustable nozzle
Discharge capacity	300 - 1000l/h		
Nozzle size	050		 Stainless-Steel Jet-Nozzle 25° Spray-Lance 900mm c/w Rotary-Nozzle
Max. Inlet temperature	45°C		Detergent-Supply c/w Low-Pressure
Pump speed	1000rpm	Injector and metering-valve	Injector and metering-valve
Weight net / with packa	ge	-	-
Dimensions device / with	package (LxWxH)	-	_

Robust, corrosion-resistant, self-supporting device-plate for mounting size 3, made of robust steel pipe galvanized and powder-coated, triplex-piston pump with brass pump head, high-performance ceramic piston, stainless-steel valves, leakage-return, 2-fold safety system, unloader safety-valve c/w Infinitely variable pressure and quantity regulation and safety-valve, external detergent supply.
P.T.O. gearbox for high-pressure pump size: 1 3/8" p.T.O.

Hydraulic-drive: supply-line: DN12 c/w Coupling size GR3 - back-flow dn16 c/w Coupling size GR3 (pressureless)

Art. No.	201	204



High pressure cleaner Cold water, motor pump unit - series MP

MP823 - hot water resistant













Туре		MP823	Wall mounting	Wall mounting STR
Voltage	1/ 230V / 50Hz	► Delivery without Acces-	▶ Delivery without	➤ 20m HP-Hose
Operating pressure	30-120bar/ 3-13MPa	sories	Accessories	DN08 - 315bar
Max. pressure	140bar/ 14MPa			► Hose reel
Discharge capacity	300 - 720l/h			
Nozzle size	050			
Max. Inlet temperature	80°C			
Pump speed	1400rpm			
Connected load	2,9kW / 12,8A			
Electrical protection	16A träge			
Weight net / with package	ge		_	_
Dimensions device / with	package (LxWxH)	480x335x335 mm/600x400x500 mm	_	_

Motor-pump unit for OEM-use, triplex-piston pump with brass pump head, nickel plated, high-performance ceramic piston, stainless-steel valves, leakage-return, start-stop system with switch-off delay, total-switch-off after 20min with leakage-recognition, unloader safety-valve c/w Infinitely variable pressure and quantity regulation, robust rotary on-off switch, 7,5m connection cable

A . N	224667	2000224	2000222
Art. No.	234667	2980331	2980332



High pressure cleaner Cold water, motor pump unit - series MP

MP1140 - hot water resistant













Туре		MP1140	Wall mounting	Wall mounting STR
Voltage	3/400-415V/ 50Hz	► Delivery without Acces-	► Delivery without	▶ 20m HP-Hose
Operating pressure	30-180bar/ 3-18MPa	sories	Accessories	DN08 - 315bar
Max. pressure	200bar/ 20MPa			► Hose reel
Discharge capacity	300 - 1000l/h			
Nozzle size	050			
Max. Inlet temperature	80°C			
Pump speed	1400rpm			
Connected load	6,5kW / 11,7A			
Electrical protection	3x16A slow-blowing			
Weight net / with packa	ge	54 kg / 63 kg	_	_
Dimensions device / with	n package (LxWxH)	715x415x380 mm / 800x600x565 mm	_	_

Motor-pump unit for OEM-use, triplex-piston pump with brass pump head, nickel plated, high-performance ceramic piston, stainless-steel valves, leakage-return, start-stop system with switch-off delay, total-switch-off after 20min with leakage-recognition, unloader safety-valve c/w Infinitely variable pressure and quantity regulation, robust rotary on-off switch, 7,5m connection cable

Art. No. 234660 2980331 2980332	



Hot water, stationary, oil heated - series HSC HSC823





1400 U/min

















Туре		HSC823	HSC823-INOX
Voltage Operating pressure Max. pressure Discharge capacity Nozzle size Hot water capacity Pump speed Connected load Electrical protection	1/ 230V / 50Hz 30-140bar/ 3-14MPa 150bar/ 15MPa 300 - 720I/h 045 30 - 98°C 1400rpm 3,0kW / 13A 16A slow-blowing	 Etronic II - Controls 10m HP-Hose DN08 - 315bar Trigger-Gun with swivel Spray-Lance 900mm c/w Nozzle-Protection Stainless-Steel Jet-Nozzle 25° Water-Supply separation acc. water reg. Chemical supply in high-pressure Jet c/w Metering-valve 	 Stainless steel (food safe) Etronic II - Controls 10m HP-Hose DN08 - 315bar Trigger-Gun with swivel Spray-Lance 900mm c/w Nozzle- Protection Stainless-Steel Jet-Nozzle 25° Water-Supply separation acc. water reg. Chemical supply in high-pressure Jet c/w Metering-valve
Weight net / with package		301 kg / 318 kg	300 kg / 317 kg
Dimensions device / with package (LxWxH)		1220 x 755 x 1625 mm / 1250 x 815 x 1755 mm	1220 x 755 x 1625 mm / 1250 x 815 x 1755 mm

Self-supporting, robust, device-chassis made from galvanized steel and powder-coated (option INOX: device-chassis made out of stain-less-steel), suitable for floor installation, triplex-piston pump with brass pump head, nickel plated, high-performance ceramic piston, stainless-steel valves, leakage-return, Etronic II - controls: (start-stop system with switch-off delay, total-switch-off after 20min, OPH-counter with service information, optical flame monitoring with photoelectric cell and fault indicator-light) 2 motors system (independent of the direction of rotation) separately for H.P.-Pump and heating, unloader safety-valve c/w Infinitely variable pressure and quantity regulation, integrated diesel-tank 60l, seperatee space for 2 x 20l cleaning detergent-container c/w Remote activation, 2 different operating control level, 3 robust on-off rotary switches for H.P. Pump, heating and detergent, 7,5m connection cable

Art. No.	52601	526010
Art. No.	32601	320010



Hot water, stationary, oil heated - series HSC HSC1140





1400 U/min

















Туре		HSC1140	HSC1140-INOX
Voltage	3/400-415V/ 50Hz	► Etronic II - Controls	Stainless steel (food safe)
Operating pressure	30-180bar/ 3-18MPa	 10m HP-Hose DN08 - 315bar Trigger-Gun with swivel Spray-Lance 900mm c/w Nozzle-Protection Stainless-Steel Jet-Nozzle 25° Water-Supply separation acc. water reg. Chemical supply in high-pressure Jet c/w Metering-valve 	 Etronic II - Controls 10m HP-Hose DN08 - 315bar Trigger-Gun with swivel
Max. pressure	200bar/ 20MPa		
Discharge capacity	300 - 1000l/h		► Spray-Lance 900mm c/w Nozzle- Pro-
Nozzle size	055		tection Stainless-Steel Jet-Nozzle 25° Water-Supply separation acc. water reg. Chemical supply in high-pressure Jet c/w
Hot water capacity	30 - 98°C		
Pump speed	1400rpm		
Connected load	6,5kW / 11,7A		Metering-valve
Electrical protection	3x16A slow-blowing		
Weight net / with packa	ige	301 kg / 318 kg	300 kg / 317 kg
Dimensions device / with	h package (LxWxH)	1220 x 755 x 1625 mm / 1250 x 815 x 1755 mm	1220 x 755 x 1625 mm / 1250 x 815 x 1755 mm

Self-supporting, robust, device-chassis made from galvanized steel and powder-coated (option INOX: device-chassis made out of stain-less-steel), suitable for floor installation, triplex-piston pump with brass pump head, nickel plated, high-performance ceramic piston, stainless-steel valves, leakage-return, Etronic II - controls: (start-stop system with switch-off delay, total-switch-off after 20min, OPH-counter with service information, optical flame monitoring with photoelectric cell and fault indicator-light) 2 motors system (independent of the direction of rotation) separately for H.P.-Pump and heating, unloader safety-valve c/w Infinitely variable pressure and quantity regulation, integrated diesel-tank 60l, seperatee space for 2 x 20l cleaning detergent-container c/w Remote activation, 2 different operating control level, 3 robust on-off rotary switches for H.P. Pump, heating and detergent, 7,5m connection cable

Art. No.	52702	527



Hot water, stationary, oil heated - series HSC HSC1240





1400 U/min

















Туре		HSC1240	HSC1240-INOX
Voltage	3/400-415V/ 50Hz	► Etronic II - Controls	➤ Stainless steel (food safe)
Operating pressure	30-160bar/ 3-16MPa	► 10m HP-Hose DN08 - 315bar	► Etronic II - Controls
Max. pressure	180bar/ 18MPa	Trigger-Gun with swivelSpray-Lance 900mm c/w Nozzle-	▶ 10m HP-Hose DN08 - 315bar▶ Trigger-Gun with swivel
Discharge capacity	300 - 1200l/h	Protection	Spray-Lance 900mm c/w Nozzle- Pro-
Nozzle size	070	► Stainless-Steel Jet-Nozzle 25°	tection
Hot water capacity	30 - 98°C	Water-Supply separation acc. water reg.Chemical supply in high-pressure Jet c/w	 Stainless-Steel Jet-Nozzle 25° Water-Supply separation acc. water req.
Pump speed	1400rpm	Metering-valve	Chemical supply in high-pressure Jet dw
Connected load	7,6kW / 14,1A		Metering-valve
Electrical protection	3x16A slow-blowing		
Weight net / with packa	ge	301 kg / 318 kg	300 kg / 317 kg
Dimensions device / with	package (LxWxH)	1220 x 755 x 1625 mm / 1250 x 815 x 1755 mm	1220 x 755 x 1625 mm / 1250 x 815 x 1755 mm

Self-supporting, robust, device-chassis made from galvanized steel and powder-coated (option INOX: device-chassis made out of stain-less-steel), suitable for floor installation, triplex-piston pump with brass pump head, nickel plated, high-performance ceramic piston, stainless-steel valves, leakage-return, Etronic II - controls: (start-stop system with switch-off delay, total-switch-off after 20min, OPH-counter with service information, optical flame monitoring with photoelectric cell and fault indicator-light) 2 motors system (independent of the direction of rotation) separately for H.P.-Pump and heating, unloader safety-valve c/w Infinitely variable pressure and quantity regulation, integrated diesel-tank 60l, seperate space for 2 x 20l cleaning detergent-container c/w Remote activation, 2 different operating control level, 3 robust on-off rotary switches for H.P. Pump, heating and detergent, 7,5m connection cable

Art. No.	52801	528



Hot water, stationary, electric heated - series HSC HSC840-INOX 24kW





1400 U/min

















Туре		HSC840-INOX 24kW
Voltage	3/400-415V/ 50Hz	► Stainless steel (food safe)
Operating pressure	30-130bar/ 3-13MPa	Etronic II - Controls
Max. pressure	150bar/ 15MPa	▶ 10m HP-Hose DN08 - 315bar▶ Trigger-Gun with swivel
Discharge capacity	300 - 720l/h	Spray-Lance 900mm c/w Nozzle Protection
Nozzle size	045	► Stainless-Steel Jet-Nozzle 25°
Heating capacity	24kW	Water-Supply separation acc. water reg.
Hot water capacity	30 - 80°C	Chemical supply in high-pressure Jet o'w Metering-valve
Pump speed	1400rpm	
Connected load	28,8kW / 44,2A	
Electrical protection	3x50A slow-blowing	
Weight net / with package		264 kg / 281 kg
Dimensions device / with package (LxWxH)		1220 x 755 x 1625 mm / 1250 x 815 x 1755 mm

Self-supporting, robust, device-chassis made out of stainless-steel, suitable for floor installation, stainless-steel hotwater-boiler with 65l capacity with pre-heating and buffer storage for immediate hot-water use and hot-water preparation during stand-by operation., triplex-piston pump with chrome nickel pump head (hot-water resistant), high-performance ceramic piston, stainless-steel valves, leakage-return, Etronic II - controls: (start-stop system with switch-off delay, stand-by system for heating, OPH-counter with service information, low-water cut-off), unloader safety-valve c/w Infinitely variable pressure and quantity regulation, seperate space for 2 x 20l cleaning detergent-container c/w remote activation, 2 different operating control level, 3 robust on-off rotary switches for H.P. pump, heating and detergent, 7,5m connection cable

Art. No.	531



Hot water, stationary, electric heated - series HSC HSC1140-INOX 30kW





1400 U/min

















Туре		HSC-INOX 1140 30kW
Voltage	3/400-415V/ 50Hz	► Stainless steel (food safe)
Operating pressure	30-180bar/ 3-18MPa	Etronic II - Controls
Max. pressure	200bar/ 20MPa	▶ 10m HP-Hose DN08 - 315bar▶ Trigger-Gun with swivel
Discharge capacity	300 - 1000l/h	Spray-Lance 900mm c/w Nozzle Protection
Nozzle size	055	► Stainless-Steel Jet-Nozzle 25°
Heating capacity	30kW	Water-Supply separation acc. water reg.
Hot water capacity	30 - 80°C	► Chemical supply in high-pressure Jet c/w Metering-valve
Pump speed	1400rpm	
Connected load	36,5kW / 57,0A	
Electrical protection	3x63A slow-blowing	
Weight net / with package		292 kg / 309 kg
Dimensions device / with package (LxWxH)		1220 x 755 x 1625 mm / 1250 x 815 x 1755 mm

Self-supporting, robust, device-chassis made out of stainless-steel, suitable for floor installation, stainless-steel hotwater-boiler with 65l capacity with pre-heating and buffer storage for immediate hot-water use and hot-water preparation during stand-by operation triplex-piston pump with chrome nickel pump head (hot-water resistant), high-performance ceramic piston, stainless-steel valves, leakage-return, Etronic II - controls: (start-stop system with switch-off delay, stand-by system for heating, OPH-counter with service information, low-water cut-off), unloader safe-ty-valve c/w infinitely variable pressure and quantity regulation, seperatee space for 2 x 20l cleaning detergent-container c/w Remote activation, 2 different operating control level, 3 robust on-off rotary switches for H.P. Pump, heating and detergent, 7,5m connection cable

Art. No.	1	533



Hot water, stationary, gas heating - series HSC HSC1140-INOX Gas





1400 U/min

















Туре		HSC-INOX1140 Gas
Voltage	3/400-415V/ 50Hz	► Stainless steel (food safe)
Operating pressure	30-180bar/ 3-18MPa	► Etronic II - Controls
Max. pressure	200bar/ 20MPa	 10m HP-Hose DN08 - 315bar Trigger-Gun with swivel
Discharge capacity	300 - 1000l/h	Spray-Lance 900mm c/w Nozzle Protection
Nozzle size	055	► Stainless-Steel Jet-Nozzle 25°
Hot water capacity	30 - 70°C	► Water-Supply separation acc. water reg.
Pump speed	1400rpm	► Chemical supply in high-pressure Jet c/w Metering-valve
Heating power	50kW	
Connected load	6,5kW / 11,7A	
Electrical protection	3x16A träge	
Weight net / with package		313 kg / 330 kg
Dimensions device / with package (LxWxH)		1220 x 755 x 1625 mm / 1250 x 815 x 1755 mm

Self-supporting, robust, device-chassis made out of stainless-steel, suitable for floor installation, stainless-steel hotwater-boiler with 65l capacity with pre-heating and buffer storage for immediate hot-water use and hot-water preparation during stand-by operation, triplex-piston pump with chrome nickel pump head (hot-water resistant), high-performance ceramic piston, stainless-steel valves, leakage-return, Etronic II - controls: (start-stop system with switch-off delay, stand-by system for heating, OPH-counter with service information, low-water cut-off), unloader safety-valve c/w infinitely variable pressure and quantity regulation, seperatee space for 2 x 20l cleaning detergent-container c/w remote activation, 2 different operating control level, 3 robust on-off rotary switches for H.P. Pump, heating and detergent, 7,5m connection cable